
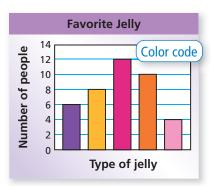
Key Concept and Vocabulary -



Visual Model

Favorite Jellies

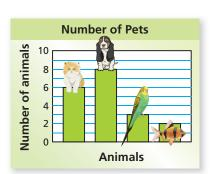
- Grape 6
 Peach 8
- Strawberry 12
- Apricot 10
 Plum 4



Skill Example

1. DataCats 6

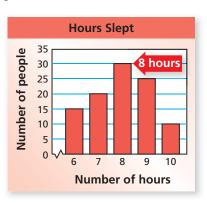
Dogs 8 Birds 3 Fish 2



Application Example

2. How many people said they slept 8 hours a night?

30 people



PRACTICE MAKES PURR-FECT

Check your answers at BigIdeasMath.com. -

Draw a bar graph for the data. Label each part of the graph.

- **3.** Hours Worked: Mon: 8, Tue: 7, Wed: 10, Thu: 10, Fri: 6
- **4.** Hours Slept: Mon: 8, Tue: 7, Wed: 6, Thu: 9, Fri: 7

CONTEST A class held an ice cream eating contest. The finalist scores are shown in the bar graph.

- **5.** How many scoops did John eat? _____
- **6.** How many scoops did Amy eat? _____
- **7.** How many scoops did Juan eat? _____
- **8.** How many scoops did Chu eat? _____
- **9.** How many scoops did Fred eat?

